TreeRing QuickStart Guide:

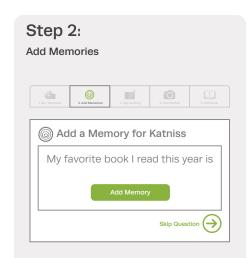
How to Create Your Personal Pages for

Innovations Academy

Step 1:

Sign in to Your TreeRing Account at www.TreeRing.com/signin





Step 3:

Send a Signature to a Friend



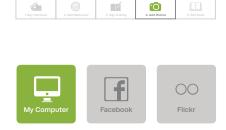
Step 4:

Send Bling to a Friend





Add a Photo



Step 6:

Contribute Photos to the Yearbook by Adding Them to Shared Folders



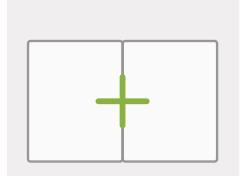
Step 7:

Drag & Drop Your Photos, Memories, Signatures and Bling into Your Yearbook



Step 8:

Add More Pages!



Step 9:

Set to Print Ready and Share Your Pages



