

Board Report

Innovations Academy

July of 2012 and ending April of 2013.





Looking Ahead

Upcoming Events

In case you missed it

5/30/2013 CNIPS Submission Deadline for March 2013 6/15/2013 Annual Charter School Information Survey

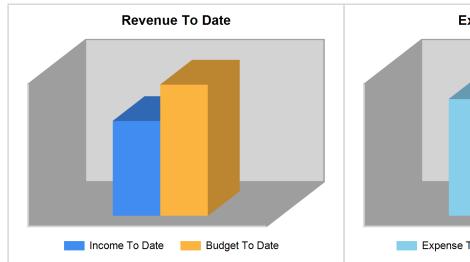
6/15/2013 CHSPE Test

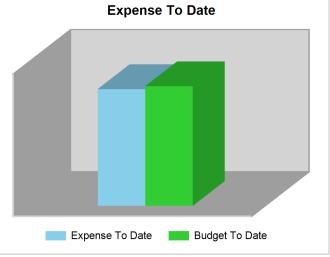


Charter Vision® **Financial Snaphot**

Total Cash on Hand

Cash Available: \$347,401





Revenue \$1,340,021

Budget \$1,854,592

Revenue To Budget 72%

Expense \$1,650,021

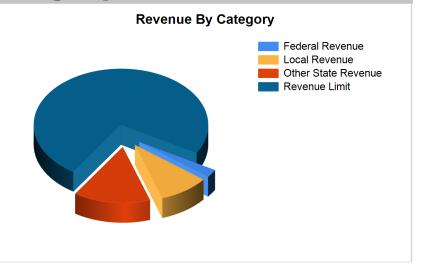
Budget \$1,690,998

Expense To Budget 98%



Revenue By Category

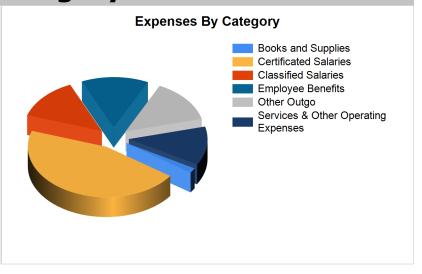
Account Group	Description	Total	Percent
800	Revenue Limit	\$993,503.00	74.14%
820	Federal Revenue	\$30,811.00	2.30%
840	Other State Revenue	\$191,085.96	14.26%
870	Local Revenue	\$124,621.10	9.30%
	Total:	\$1,340,021.06	





Expenses By Category

Account Category	Description	Total	Percent
100	Certificated Salaries	\$746,620.47	45.25%
200	Classified Salaries	\$219,332.48	13.29%
300	Employee Benefits	\$226,810.14	13.75%
400	Books and Supplies	\$25,028.25	1.52%
500	Services & Other Operating Expenses	\$203,460.01	12.33%
700	Other Outgo	\$228,769.15	13.86%
	Total:	\$1,650,020.50	





Year to Date Actual to Budget Summary

Segment Name	Filter Applied
Object	All
Restriction	All

Account Description	Actual YTD	Budget YTD	Variance \$	Variance %	Total Budget	Budget Remaining
Total Revenue Limit	\$993,503	\$1,465,123	(\$471,620)	-32.2%	\$1,758,148	\$764,645
Total Federal Revenues	\$30,811	\$15,767	\$15,044	95.4%	\$18,920	(\$11,891)
Total Other State Revenue	\$191,086	\$267,868	(\$76,782)	-28.7%	\$321,442	\$130,356
Total Local Revenue	\$124,621	\$105,833	\$18,788	17.8%	\$127,000	\$2,379
Total Revenues	\$1,340,021	\$1,854,592	(\$514,571)	-27.7%	\$2,225,510	\$885,489
Total Certificated Salaries	\$746,620	\$733,061	(\$13,560)	-1.8%	\$879,673	\$133,052
Total Classified Salaries	\$219,332	\$219,637	\$304	0.1%	\$263,564	\$44,232
Total Employee Benefits	\$226,810	\$258,152	\$31,341	12.1%	\$309,782	\$82,972
Total Personnel Expenses	\$1,192,763	\$1,210,849	\$18,086	1.5%	\$1,453,019	\$260,256
Total Books and Supplies	\$25,028	\$24,167	(\$862)	-3.6%	\$29,000	\$3,972
Total Services and Other Operating Expenses	\$203,460	\$186,307	(\$17,153)	-9.2%	\$223,568	\$20,108
Total Capital Outlay	-	-	-	0.0%	-	-
Total Other Outgo	\$228,769	\$269,676	\$40,907	15.2%	\$323,611	\$94,842
Total Operational Expenses	\$457,257	\$480,149	\$22,892	4.8%	\$576,179	\$118,922
Total Expenses	\$1,650,021	\$1,690,998	\$40,978	2.4%	\$2,029,198	\$379,177
Net Income	(\$309,999)	\$163,593	(\$473,593)	-289.5%	\$196,312	\$506,311



Charter Vision® Balance Sheet Summary

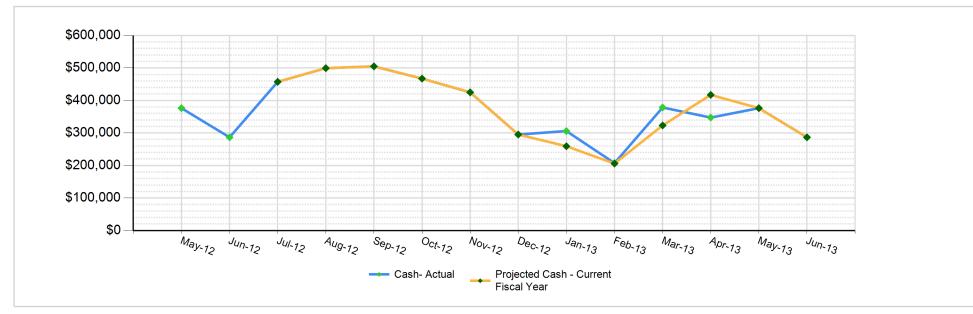
Segment Name	Filter Applied
Object	All
Restriction	All

Restriction All	
Liquidity Ratio	4.1
Assets	
Current Assets	
Cash	\$347,401
Accounts Receivables	\$1,385
Prepaid Expenses	\$9,698
Total Current Assets	\$358,483
Fixed Assets	
Total Fixed Assets	
Other Assets	
Total Other Assets	
Total Assets	\$358,483
Liabilities And Net Assets	
Current Liabilities	
Accounts Payable	\$86,953
Accrued Salaries, Payroll Taxes, Postemployment Benefits	\$27
Total Current Liabilities	\$86,980
Long Term Liabilities	
Loans Payable	\$60,000
Total Long Term Liabilities	\$60,000

Total Liabilities	\$146,980
Net Assets	
Unrestricted Net Assets	\$521,503
Profit/Loss YTD	(\$309,999)
Total Net Assets	\$211,503
Total Liabilities And Net Assets	\$358,483



Charter Vision® Monthly Book Balance Over Time



Actual Ending Monthly Book Balance \$0		Jul 11	Aug 11	Sep 11	Oct 11	Nov 11	Dec 11	Jan 12	Feb 12	Mar 12	Apr 12	May 12	Jun 12
	Actual Ending Monthly Book Balance	\$0	\$0	\$0	\$0	\$0	\$0	\$0	\$205,877	\$323,286	\$417,214	\$376,344	\$286,709
Balance	Projected Ending Monthly Book Balance	\$0	\$0	\$0	\$0	\$0	\$0	\$0	\$0	\$0	\$0	\$0	\$0

	Jul 12	Aug 12	Sep 12	Oct 12	Nov 12	Dec 12	Jan 13	Feb 13	Mar 13	Apr 13	May 13	Jun 13
Actual Ending Monthly Book Balanc	e \$457,295	\$499,304	\$504,897	\$467,259	\$424,991	\$295,246	\$305,949	\$207,318	\$378,397	\$347,401	\$0	\$0
Projected Ending Monthly Book Balance	\$0	\$0	\$0	\$0	\$0	\$0	\$0	\$0	\$0	\$0	\$376,344	\$286,706